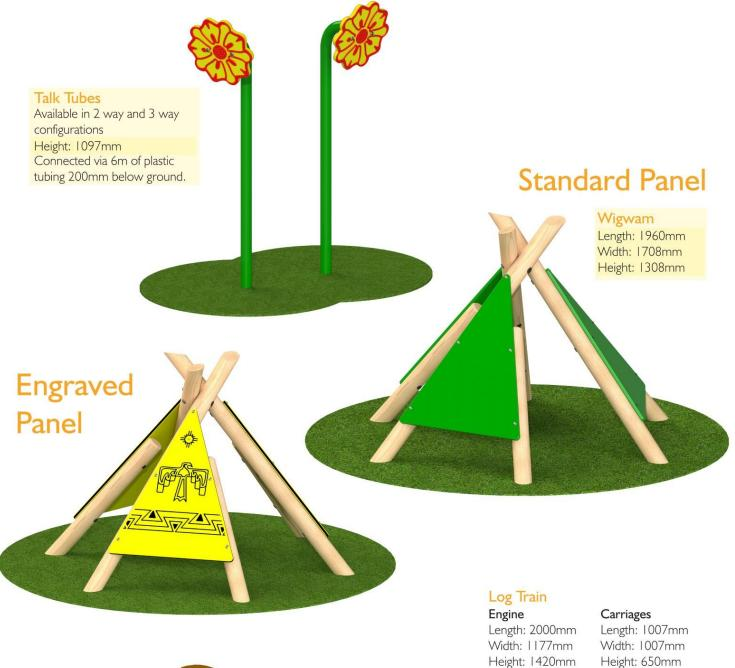


Early Years







Play Train

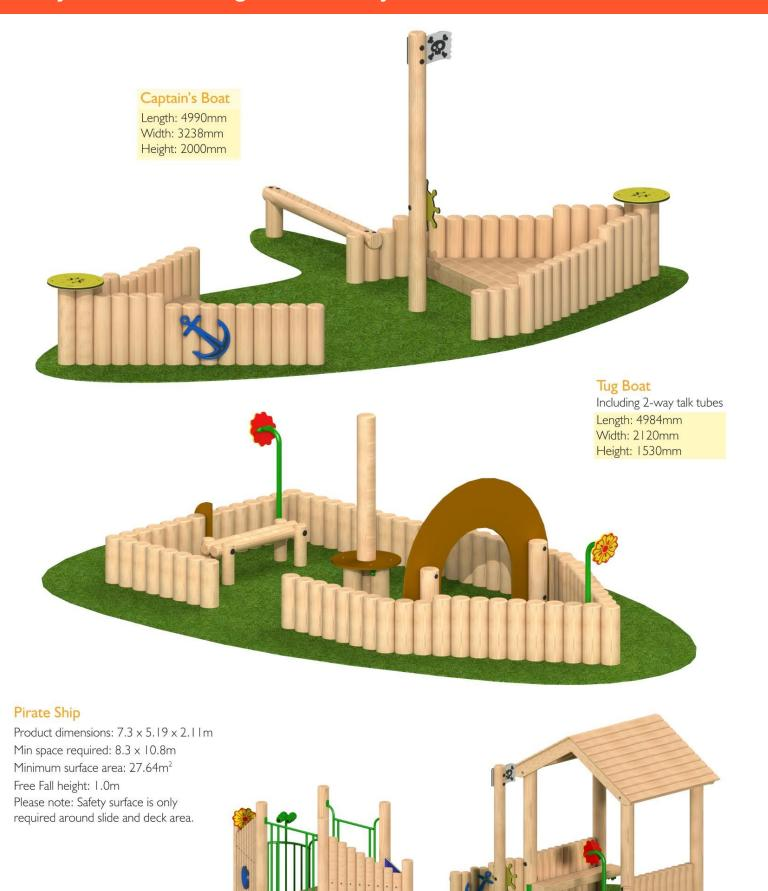
Engine

Length: 890mm Width 300mm Height: 335mm

Carriages

Length: 650mm Width: 300mm Height: 220mm











Cygnet With Plastic Slide

Product dimensions: $2.8 \times 3.6 \times 1.4 \text{m}$ Min space required: $7.01 \times 5.81 \text{m}$ Minimum surface area: 31.66m^2 Free Fall height: 0.585 m



Our most popular Early Years Play Tower reimagined as a Pirate Ship and a Castle... Designed especially for Premier Play Solutions!



Micron

Product dimensions: 2.7 x 0.63 x 1.98m Min space required: 5.63 x 3.56m Minimum surface area: 18.39m² Free Fall height: 0.55m



House of Fun

Length: 2900mm Width: 1190mm Height: 2110mm

Product Includes

- HDPE Shop Panel With Counter.
- 2 x Noughts & Crosses Panels.

Free Fall height: 0.55m

- Timber Bench.
- Timber Roof.
- Splash Panel.





Performance Arena

Stage

Length: 1950mm Width: 1950mm Height: 146mm

x4 1.4m Sleeper Benches

Length: 1400mm Width: 195mm Height: 420mm

Stage and benches available

separately.



Early Years - Water Play



Basin - 800mm diameter River Run - L 1790mm W 750mm

The river bed is constructed with routed features and layered HDPE contours which mimic a mini Grand Canyon, along with a dam, bridge and gate built in to the structure.





1 x Water Cascade with Freestanding Basin

Basin - 800mm diameter

1 x Cascade Chute with Water Wheel

Length 1160mm Width 170mm

Additional Chutes can be added at extra cost to create different variations and shapes - POA





Early Years - Water Play

Freestanding Water or Sand Basin

Overall length - 1200mm Overall Width - 920mm Height - 570mm

Supplied with a lid to protect the contents when not in use. Made from HDPE



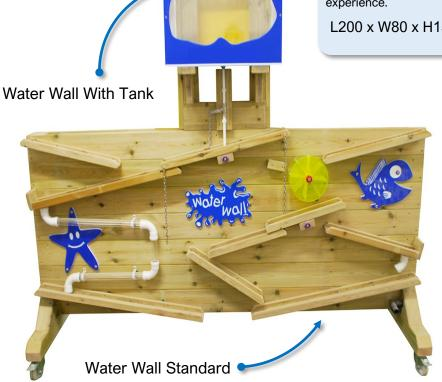


Timber Water Wall - Available in 3 options

The Water Wall features chutes and tubes and can be fully customised to suit your play area. As the unit is freestanding, your water wall can be moved around the playground easily by two or more people.

You can either have a wall without a tank or pump, or you buy the unit with a water tank for storage, or with a tank and pump for the complete Water Wall experience.


L200 x W80 x H150/190cm





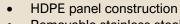
Early Years - Mud Kitchen





- HDPE panel construction
- Removable stainless steel mixing bowls
- Integrated utensils hangers and Rotating control knobs
- Interactive washing machine tumble ball
- Freestanding or can be anchored down
- H 909mm W 1200mm D 671mm





- Removable stainless steel mixing bowl
- Integrated Counter Top
- Height 800mm Width 1200mm

Mud Kitchen Play Panel

Early Years - Sand Play

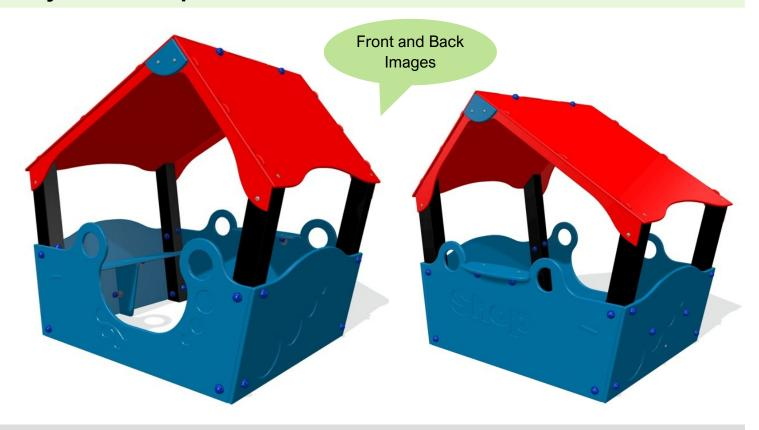


Standard Sandpit



Early Years - HDPE Imaginative Play, Huts and Houses

Play Hut / Shop Counter



• Height: 1505mm • Width: 1544mm • Length: 1300mm

Wendy House / Flower Shop Counter



• Height: 1505mm • Width: 1544mm • Length: 1300mm


Early Years - HDPE Imaginative Play, Huts and Houses

Driftwood Den / Counter



• Height: 1506mm • Width: 1556mm • Length: 1300mm

Castle



• Height: 1200mm • Width: 1200mm • Length: 1200mm

Early Years - HDPE Imaginative Play, Ships and Boats

Mini Pirate Ship



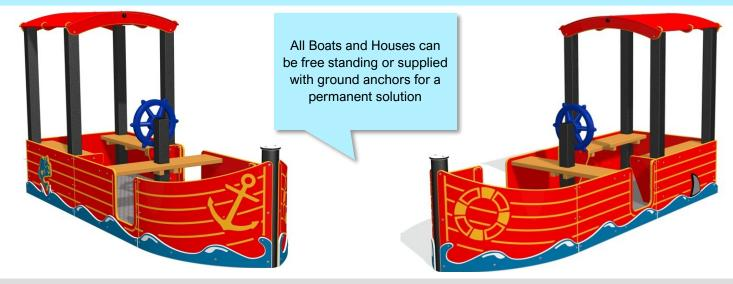
• Overall Height: 857mm • Width: 1150mm • Length: 2107mm

Pirate Ship



• Overall Height: 1810mm • Width: 1150mm • Length: 3256mm


Fishing Boat



• Overall Height: 1815mm • Width: 1150mm • Length: 3280mm

Early Years - HDPE Imaginative Play, Ships and Boats

Shiver Me Timbers Pirate Bow



• Overall Height: 1620mm • Width: 1880mm • Length: 2070mm

Submarine



• Height: 692mm • Width: 884mm • Length: 1634mm

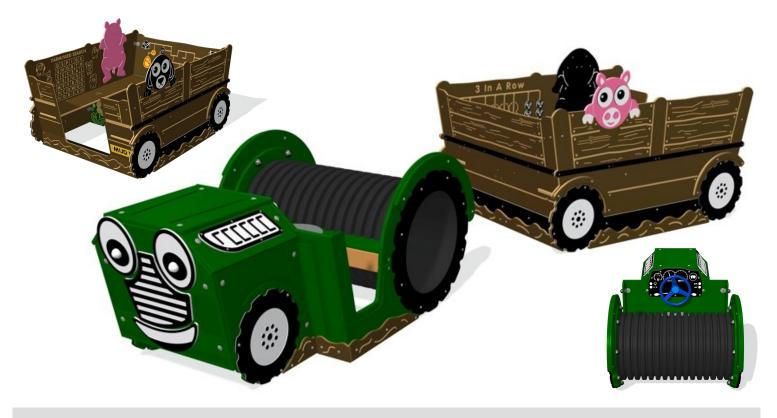
Early Years - HDPE Imaginative Play, Farmyard

Toby the Tractor and Trailer Set



Measurements Available on Request. Can be freestanding or secured with ground anchors

Terry the Tractor and Trailer Set



Measurements Available on Request. Can be freestanding or secured with ground anchors

Early Years - HDPE Imaginative Play, Trains

Early Years Express Train



Measurements Available on Request. Can be freestanding or secured with ground anchors

Steam Express Train



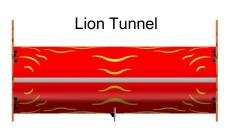
Measurements Available on Request. Can be freestanding or secured with ground anchors


Early Years - HDPE Play Tunnels

- Length: 1240mm Width: 1200mm Height 1200mm Diameter of the tunnel 750mm
- Also available in 2400mm Lengths Just ask for details!

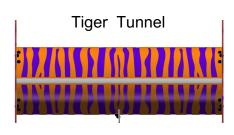



















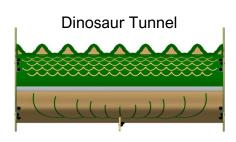






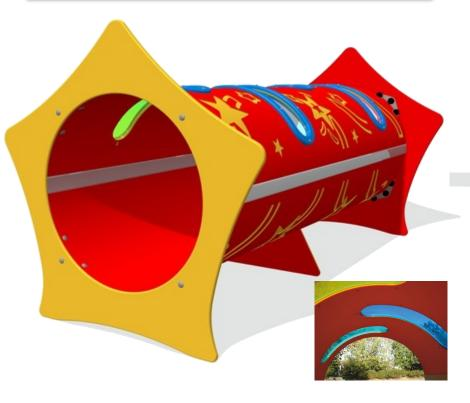






Early Years - HDPE Play Tunnels

Skylight Crawl Through Play Tunnel

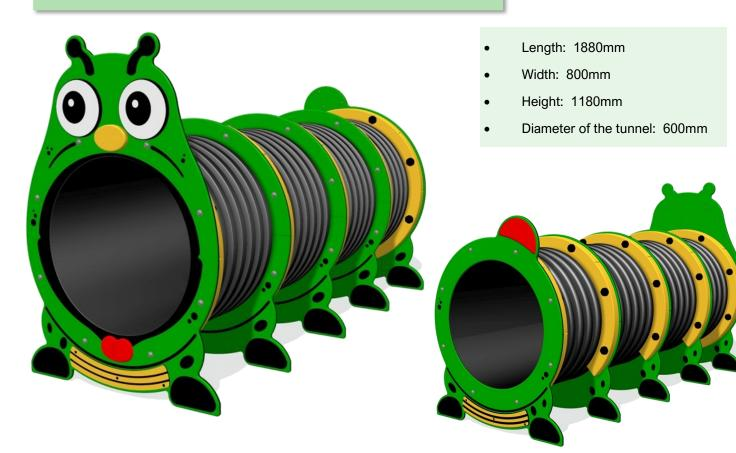




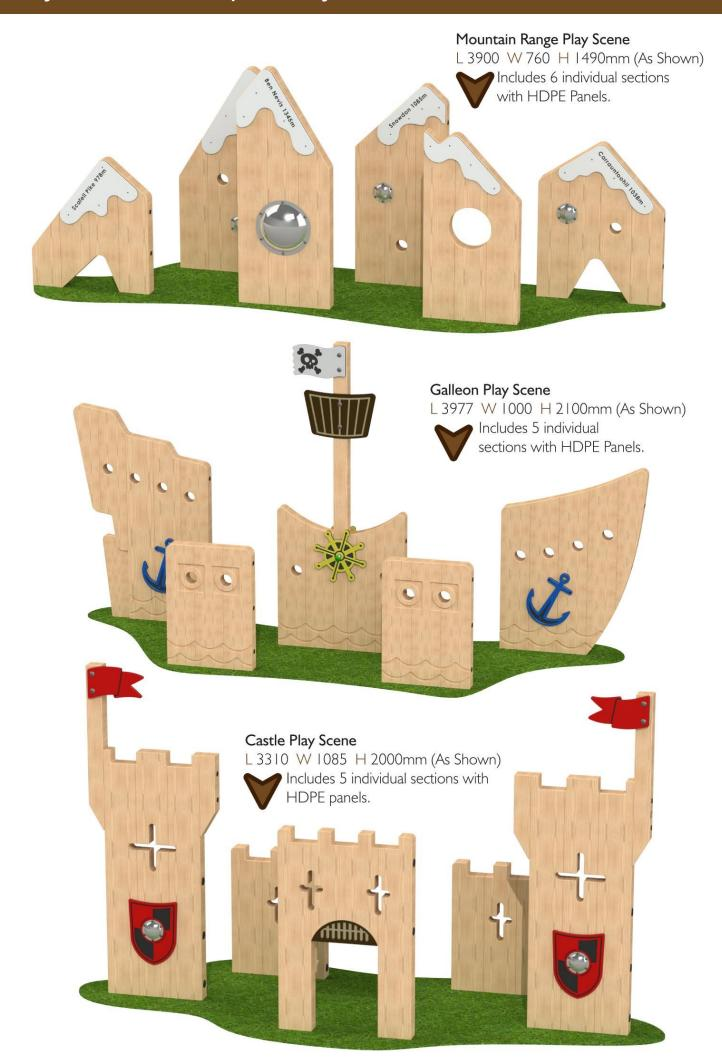
Length: 1240mmWidth: 1200mmHeight: 1200mm

Diameter of the tunnel: 750mm

Keith the Caterpillar Crawl Through Play Tunnel



Early Years - Sleeper Play Scenes



SEASONAL TOTEM **POLES**

Dimensions

L: 195mm W: 95mm H: 1500mm Spring Totem Summer Totem Autumn Totem Winter Totem



The seasonal totem poles contain playful references to each season of the year.







Dimensions

L: 195mm W: 95mm H: 1500mm

Hey Diddle Diddle **Humpty Dumpty** Incy Wincy Spider Twinkle Twinkle

Each totem pole contains a nursery rhyme with icons.







Let's go





PLAY TIME TOTEM POLES


Dimensions

L: 195mm W: 95mm H: 1500mm Minibeast Manor Finger Maze Madness Treasure Map Height & Hands

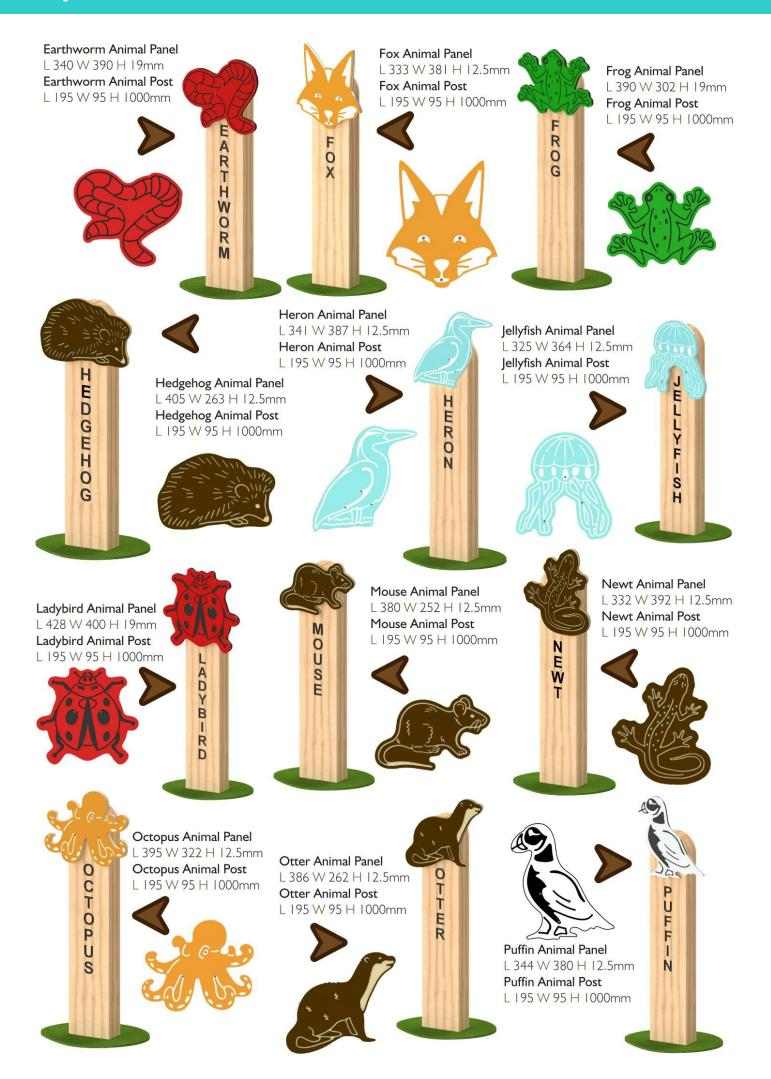
Each totem pole brings a new dimension of educational play to a playground.

All totems available as a group or individually.


Early Years - Animal Posts



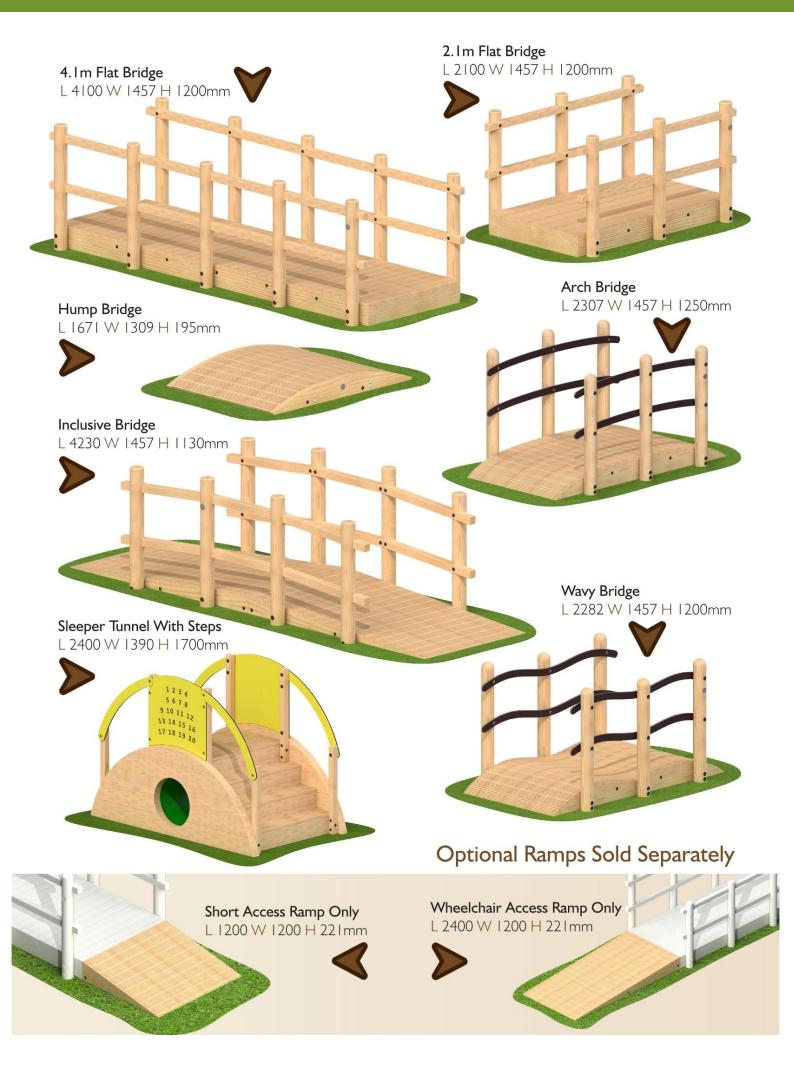
Early Years - Animal Posts



Early Years - Animal Posts



Early Years - Timber Bridges and Ramps



Early Years - Miscellaneous Play




Climbing Post
Naturally Shaped Peeled
Climbing Post.
Average Diameter: 175mm

Height: 1800mm



Scrambling Post
Naturally Shaped Peeled
Scrambling Post.
Average Diameter: 175mm
Height: 2000mm



Peeled Stilts
Naturally Shaped Peeled Stilts.
Average Tall Post Diameter: 140mm
Average Stepping Post Diameter: 175mm



Early Years - Miscellaneous Play



Pirate's Flag

L: 360mm W: 12.5mm H: 220mm



Ship's Wheel

L: 375mm W: 19mm

H: 375mm



Ship's Anchor

L: 300mm W: 19mm

H: 400mm



Compass Panel

L: 400mm W: 19mm

H: 400mm



Porthole Panel

L: 250mm W: 19mm H: 250mm



Cricket Stumps

L: 700mm W: 12.5mm H: 250mm



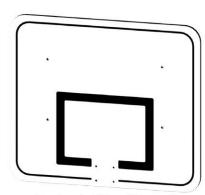
Small Target Board

L: 800mm W: 19mm H: 800mm



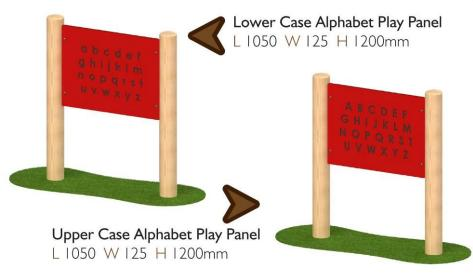
Large Target Board

L: 1200mm W: 19mm H: 1200mm



Basketball Backboard

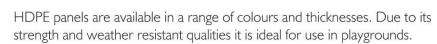
L: 1200mm W: 12.5mm H: 1050mm



Frog Duck Fish Play Panel

L 1050 W 125 H 1200mm





Looking after our environment is extremely important, that is why we offer a range of recycled HDPE. The two colour sheet with black core offers an eco-friendly alternative to the standard HDPE.

Other colours and designs available, more details available upon request.

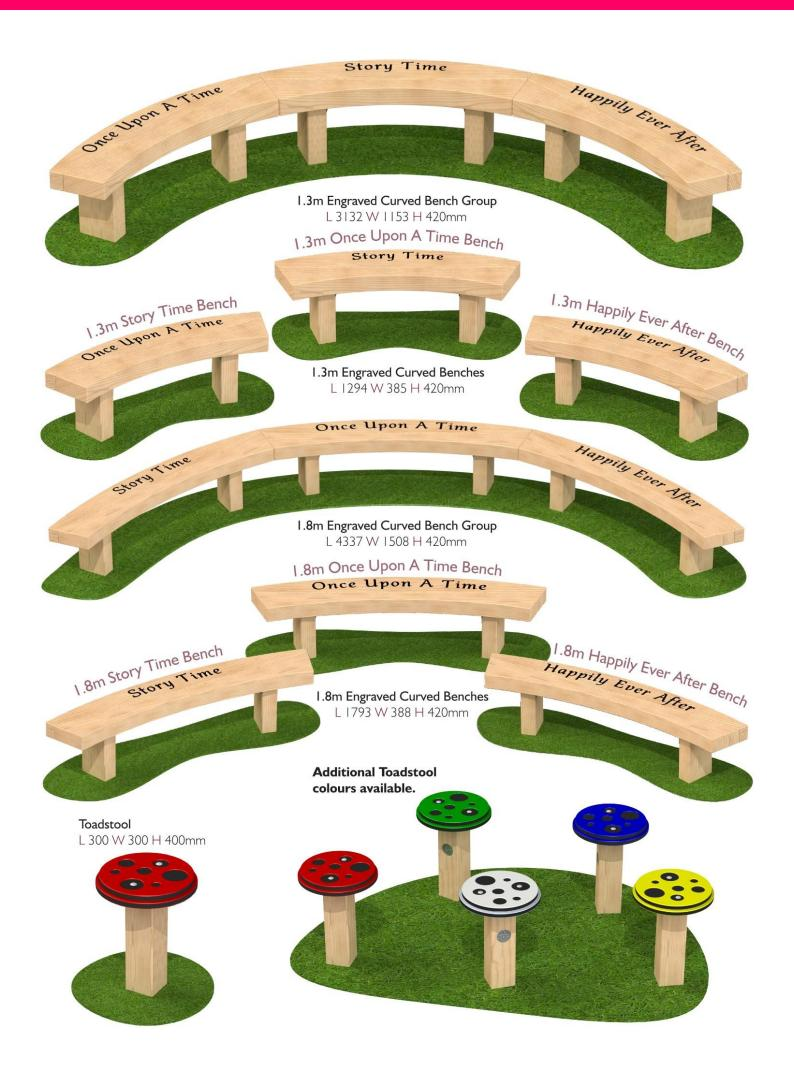


Number Jumble Play Panel L 1050 W 125 H 1200mm


Early Years - Story Time Seating



Early Years - Story Time Seating



Early Years - Story Time Button Stools

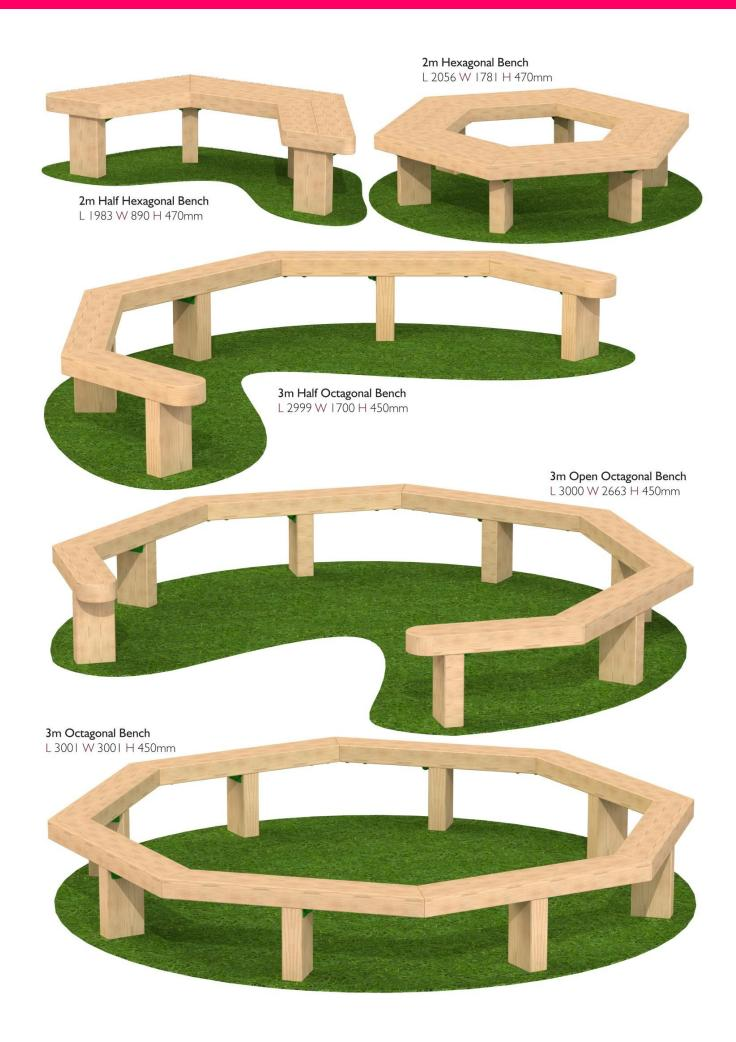


Length: 195mm Width: 195mm Height: 400mm

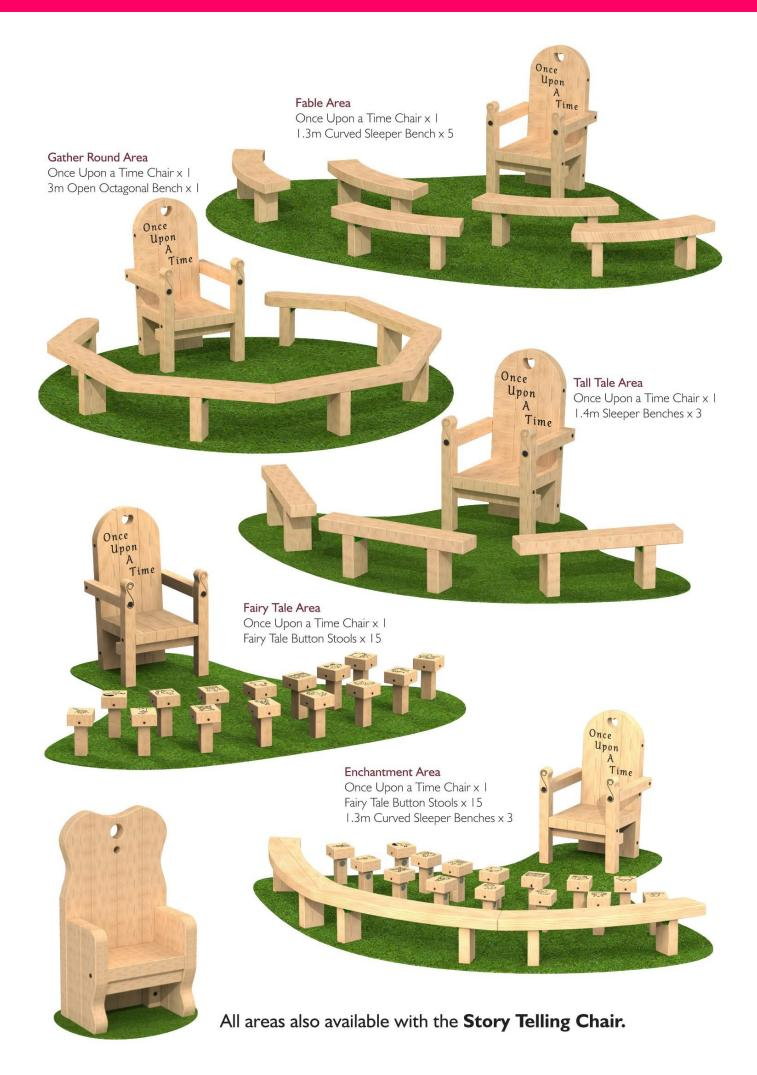
Early Years - Story Time Button Stools



Early Years - Story Time Seating



Early Years - Story Time Seating Sets





Main Office: 01949 861 486 Website: www.premierplaysolutions.co.uk Email: info@premierplaysolutions.co.uk

